



## **2021 National Church Life Survey**





Everything churches need to know here:

## 2021ncls.org.au

Also contact: <a href="mailto:mteulan@ncls.org.au">mteulan@ncls.org.au</a> (Martin)

ssterland@ncls.org.au (Sam)






- to include everyone in a positive process that gives them a voice
- to discover strengths to celebrate and build on
- to discover areas that could do with more attention







• to include everyone in a positive process that gives them a voice

Respectful


Unifying

Inspires commitment










 to discover strengths to celebrate and build on

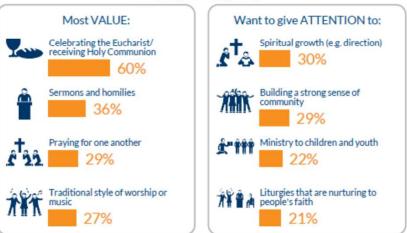




#### Church Life Profile

Bellville Parish The Catholic Church in Australia

#### The people of this parish...



Note: Attenders could select up to three options so percentages may not add up to 100%.

You in 2016 - Bellville Parish (TZ9001, 682 forms)

© 2017 NCLS Research | PO Box 968 North Sydney NSW 2059 | P: +61 2 9701 4479 | info@ncts.org.au | www.ncts.org

# ISTEN TO VOICE



A A TO

SUMMARY PROFILE

#### The People of This Church





62% of all people are female and 38% are male

32% of all people have a university degree



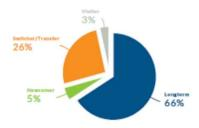
23% have a trade certificate, diploma or associate diploma

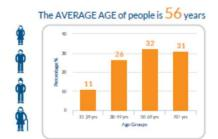


45% have primary or secondary school education



CHURCH BACKGROUND and ATTENDANCE







33% of attenders here are new arrivals to this parish in the past five years.



You in 2016 - Bellville Parish (TZ9001, 682 forms)

.

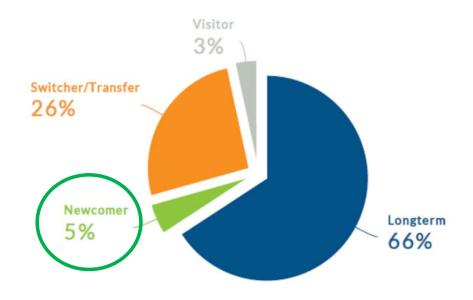
#### © 2017 NCLS Research | PO Box 968 North Sydney NSW 2059 | P: +612 9701 4479 | info@ncls.org.au | www.ncls.org.au

## LISTEN TO EVERY Voice










## For example ...

... church is attracting newcomers (who have been away from church for some years)


... above average



#### Church Life Profile

Bellville Parish The Catholic Church in Australia

#### The people of this parish...



Note: Attenders could select up to three options so percentages may not add up to 100%.

You in 2016 - Bellville Parish (TZ9001, 682 forms)

© 2017 NCLS Research | PO Box 968 North Sydney NSW 2059 | P: +61 2 9701 4479 | info@ncts.org.au | www.ncts.org

# ISTEN TO VOICE







#### DETAILED REVIEW

#### Belonging Strong and Growing


#### Sense of Belonging

49% of attenders said they have a strong sense of belonging to this parish, which is growing.



Source: 2016 NCLS, Bellville

Change over time: Percent of attenders who have a strong and growing sense of belonging to this parish



Source: Bellville, NCLS 2001, 2006, 2011, 2016

Strong and Growing Belonging	You in 2016 (%)	You in 2011 (%)	Denom ir 2016 (%
Sense of belonging to the parish			
Strong and growing	49	40	43
Strong and stable	27	31	28
Strong but weakening	7	.6	8
No, but I am new here	3	4 2	4
No, and I wish I did by now	1	2	2
No, but I am happy as I am	10	13	10
Don't know/not applicable	3	4	3
Frequency of Mass attendance here			
First time/ hardly ever/ special occasions only	3	4	4
Less than once a month	1	2	2
Once a month	2	2	3
Two or three times a month	8	8	9
Usually every week	69	69	68
More than once a week	16	14	13
Regular participation in this parish's activities			2
Small prayer, discussion or Bible study groups	13	12	12
Fellowship, clubs or other social groups	21	16	21
Evangelistic or outreach activities	6	6	8
Community service, social justice or welfare activities	17	12	19
"Being Catholic is an important part of who I am"			
Strongly agree or agree	96	N/A	95
Neutral/Unsure	2	N/A	3
Disagree or strongly disagree	1	N/A	1
Not applicable	1	N/A	1

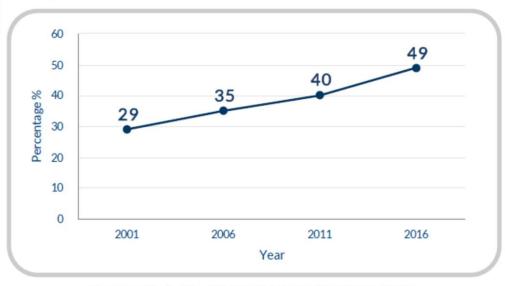
You in 2016 - Beliville Parish (TZ9001, 682 (orms) You in 2011 - Beliville Parish (TZ9001, 787 forms) Denom in 2016 - The Catholic Church in Australia (TA000000, 36522 forms, 191 parishes)

© 2017 NCLS Research | PO Box 968 North Sydney NSW 2059 | P:+612 9701 4479 | info@ncls.org.au | www.ncls.org.au

## LISTEN TO EVERY Voice



## Change over time: Percent of attenders who have a strong and growing sense of belonging to this parish



Source: Bellville, NCLS 2001, 2006, 2011, 2016




## For example ...

... sense of belonging by attenders has been growing

... and now above average








 to discover areas that could do with more attention






#### Church Life Profile

Bellville Parish The Catholic Church in Australia

#### The people of this parish...



Note: Attenders could select up to three options so percentages may not add up to 100%.

You in 2016 - Bellville Parish (TZ9001, 682 forms)

© 2017 NCLS Research | PO Box 968 North Sydney NSW 2059 | P; +612 9701 4479 | info@ncls.org.au | www.ncls.org.a

## ISTEN TO VERY Voice



DETAILED REVIEW

#### People of this Church Children and Youth

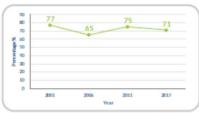
#### Children and Church Attendance

71% is the proportion of attenders' children (aged 15+ and living at home) who attend a church

71% Attenders' children aged 15+ who attend a church

Source: 2017 CLS, Community Church

Change over time: Percent of attenders' children (aged 15+ and living at home) who attend a church



Source: Community Church, NCLS 2001, 2006, 2011, 2017


Children and Youth	You in 2017 (%)	You in 2011 (%)	All NCLS ii 2011 (%)
Young people (aged 15-19) at your local church			
Young people who completed the survey	7	4	5
Young people who have been attending more than 5 years	5	4	3
Young people who have been attending 5 years or less	1	0	2
Satisfaction with what is offered for particular age groups			
Satisfaction with what is offered here "for people your own age":			
All attenders very satisfied or satisfied	78	N/A	N/A
15-18 year olds very satisfied or satisfied	67	N/A	N/A
19-25 year olds very satisfied or satisfied	50	N/A	N/A
Satisfaction with what is offered here "for children aged under 12 ye	ears*. ++		
All attenders very satisfied or satisfied	83	81	58
Satisfaction with what is offered here "for youth aged 12-18 years".	++		
All attenders very satisfied or satisfied	74	68	43
15-18 year olds very satisfied or satisfied	67	56	63
Church attendance pattern of attenders' children (still living	at home)		
Attenders' children aged 15 and over still living at home: +			
Still attend this church	51	66	46
Attend elsewhere	21	10	13
Do not attend any church	26	23	40
Attenders' children aged 0-14 still living at home: +			
Still attend this church	96	97	86
Attend elsewhere	2	1	7
Do not attend any church	4	3	8
*Note: All child attendance options could be selected, so percentages may not add	to 100%		
**Note: A new instruction was added to this question in 2016: "Please answer evi		is offered"	
Results not provided as there were less than 6 responses			

You in 2017 - Community Church, Churchville (ZZ10050, 233 forms, 18 child forms) You in 2011 - Community Church, Churchville (ZZ10050, 231 forms) All NCL5 in 2011 - Australian Attender; (0000000, 227063 forms, 3003 churches)

1

© 2018 NCLS Research | PO Box 968 North Sydney NSW 2059 | P: +612 9701 4479 | info@ncls.org.au | www.ncls.org.au

## LISTEN TO EVERY Voice





Children and Youth	You in 2016 (%)	You in 2011 (%)				
Church attendance pattern of attenders' children (still living at home)						
Attenders' children aged 15 and over still living at home: +						
Still attend this church	51	66				
Attend elsewhere	21	10				
Do not attend any church	26	23				

Church was retaining 2/3 of youth/young adults, now retaining 1/2





 to include everyone in a positive process that gives them a voice

 to discover strengths to celebrate and build on

to discover areas that could do with more attention





## Final thoughts to share

- Now, more than ever, we need to hear their voices!
- Sample churches
- Leader survey with reports to come if desired
- National Church Census with reports to come if desired







## Discussion

